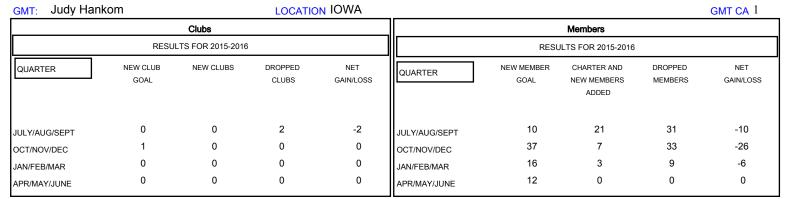
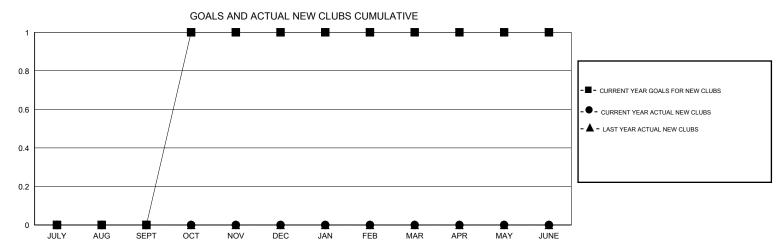


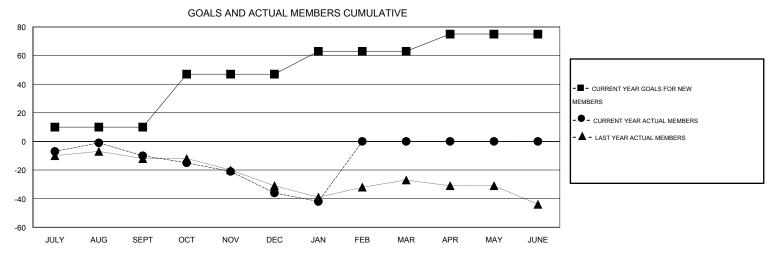
MONTHLY MEMBERSHIP PROGRESS REPORT

District 9 NC

Results as of: 1/31/2016







| DROPPED CLUBS: 2 | | 18 CLUBS OF 50 ADDED 1 OR MORE NEW MEMBERS | GENDER DISTRIBUTION MALE 994 (79.39%) | | |
|------------------|----|---|--|--------------|-----|
| DROPPED MEMBERS | | | FEMALE | 258 (20.61%) | |
| DECEASED | 6 | CLICK HERE FOR HEALTH. ASSESSMENT DATA | | | |
| CLUB CANCELLED | 13 | | FAMILY UNIT MEMBERS | | 188 |
| OTHER | 54 | | HEAD OF HOUSEHOLD | | 94 |
| TOTAL | 73 | | NON-HEAD OF HOUSEHOLD | | 94 |